

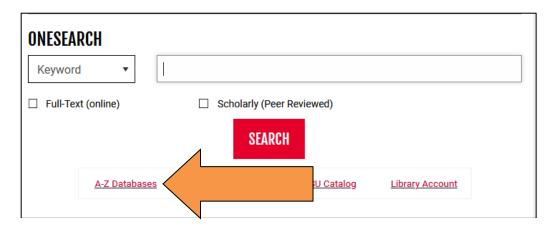
Lewis J. Ort Library

Accessing Subject Specific Databases

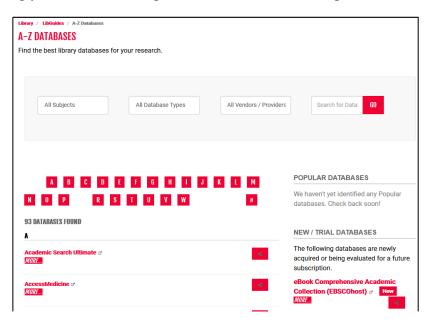
The Ort Library offers access to over 90 databases. There will be times when you want to search a specific subject database rather than *OneSearch*. To access the databases, you can utilize the A-Z listing of the databases.

To access the A-Z list of databases:

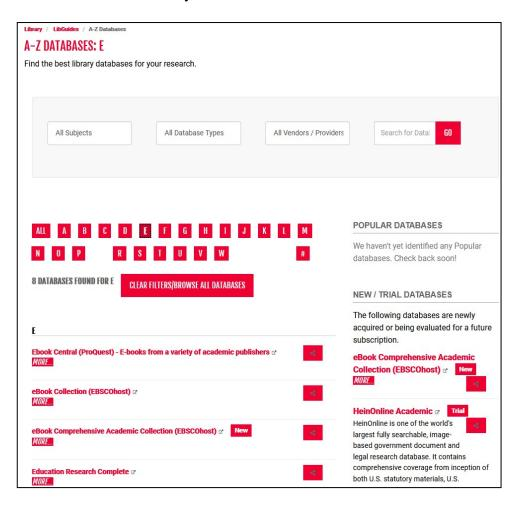
- Go to the library's home page https://www.frostburg.edu/library/
- Select the link A-Z Databases, which can be found under the OneSearch Search Box.



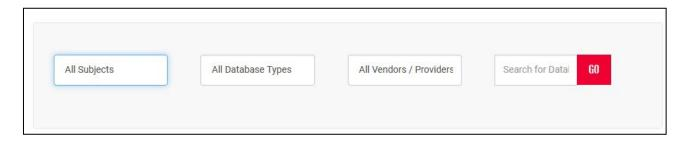
• This will bring you to the following screen which has the listing of A-Z databases



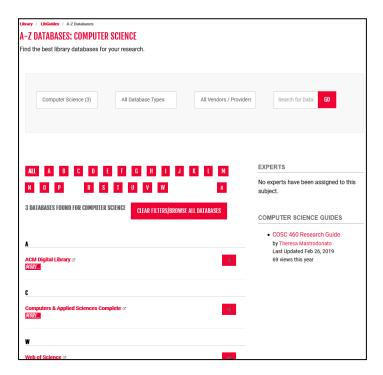
- To access the database, simply click first letter of the database you want to access.
- You will then have a choice of databases to select from based on the letter you selected.
- Click on the title of the database you want to access.



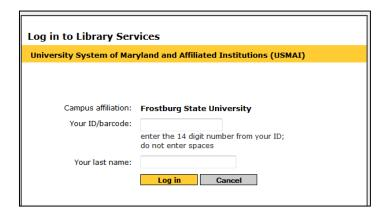
- You can also select a specific subject and see which databases are available under that subject.
- To select a specific subject, select drop down at the top of the screen that says All Subjects and pick the subject you want.



• For example, if Computer Science is selected, the list of databases for the subject of Computer Science would be shown.



- If you are <u>on-campus</u>, the database will simply open up for you and you can begin searching it.
- If you are <u>off-campus</u>, once you select a database, you will then be prompted to enter your library ID (starts with 2206 found on your FSU ID) and your last name.
 - o Your barcode is the 14-digit number on your FSU ID.
 - o If you do not have an ID, please see the Handout **Finding Your 14 Digit Barcode** which will show you how to find the barcode in PAWS.



Once you have entered your information, the database will launch, and you can access the database just as if you were on-campus.

For additional assistance:

- Stop by the Library Services Main Desk on the 3rd floor
- Call 301-687-4395
- E-mail libref@frostburg.edu